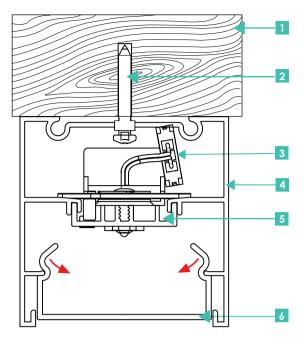
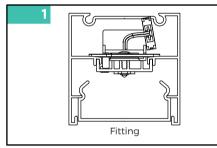


## INSTALLATION INSTRUCTION

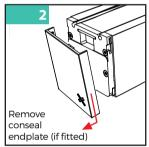
- 1 Support structure
- 2 Fastner
- 3 Power Connection
- 4 Profile
- 5 Gear Tray
- 6 Diffuser

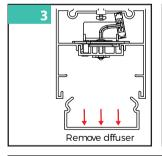






Determine mounting location



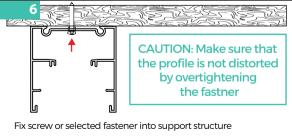


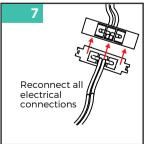


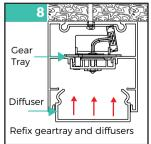


NOTE: Drill holes at 118" maximum centres

luminaire to accomodate selected fixing screw







If more information is required please contact you local representative by going to xerolightingusa.com/contact or email us at ussales@xerolighting.com