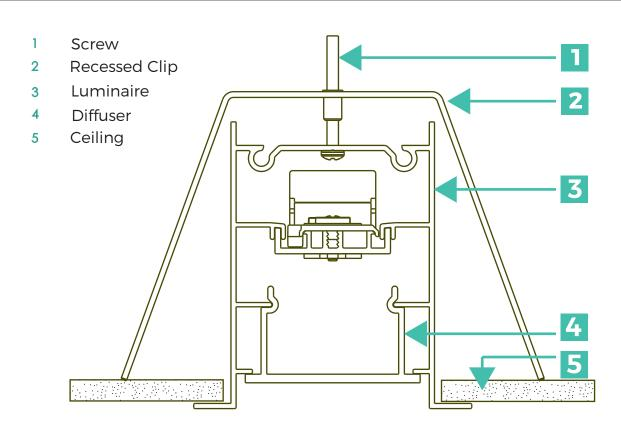
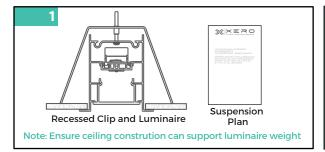
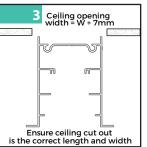


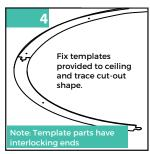
## INSTALLATION INSTRUCTION

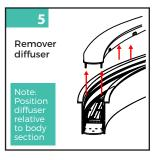




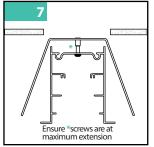
Determine mounting location

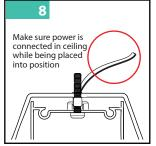


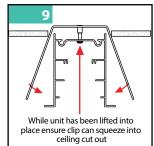


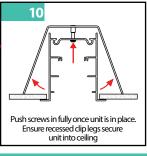


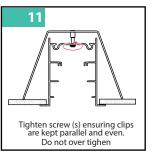


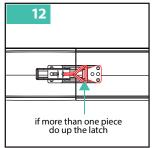


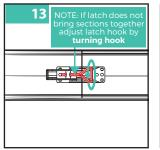














## WARNING

Ensure luminaire is kept horizontal whilst being lifted into ceiling.
If there is more than one section of luminaire insert each piece into ceiling seperately and connect.
NOTE: When installing the last section in a multiple section luminaire there is no joining pins or latch across

If more information is required please contact you local representative by going to xerolighting.com/contact or email us at headoffice@xerolighting.com

